

INTRODUCTION METHODS SEATON PARK ABERDEEN AIRPORT YTHAN ESTUARY CONCLUSION

INTRODUCTION



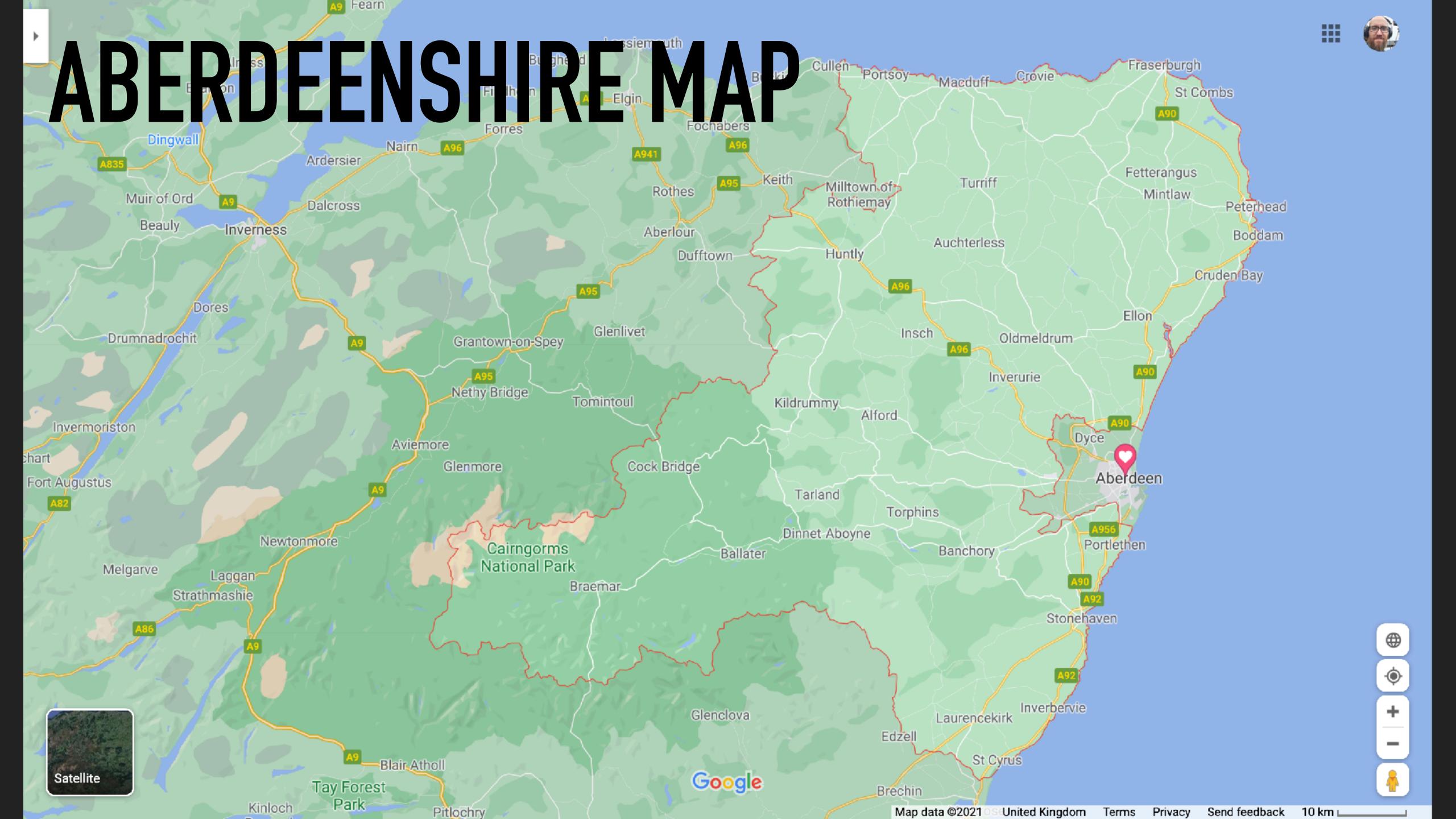
Haugesund

Egersund

Flekkefjo

•

+



METHODS



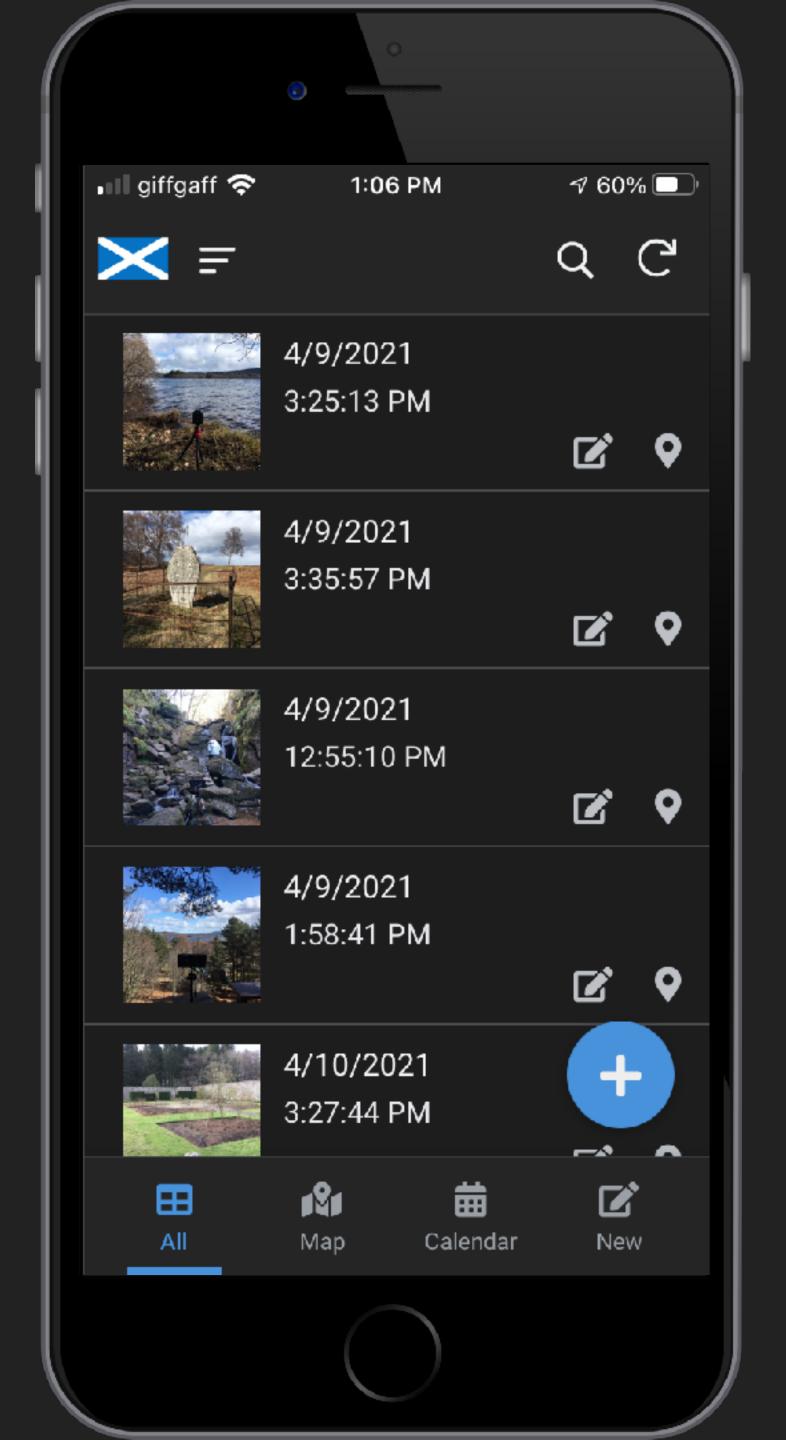


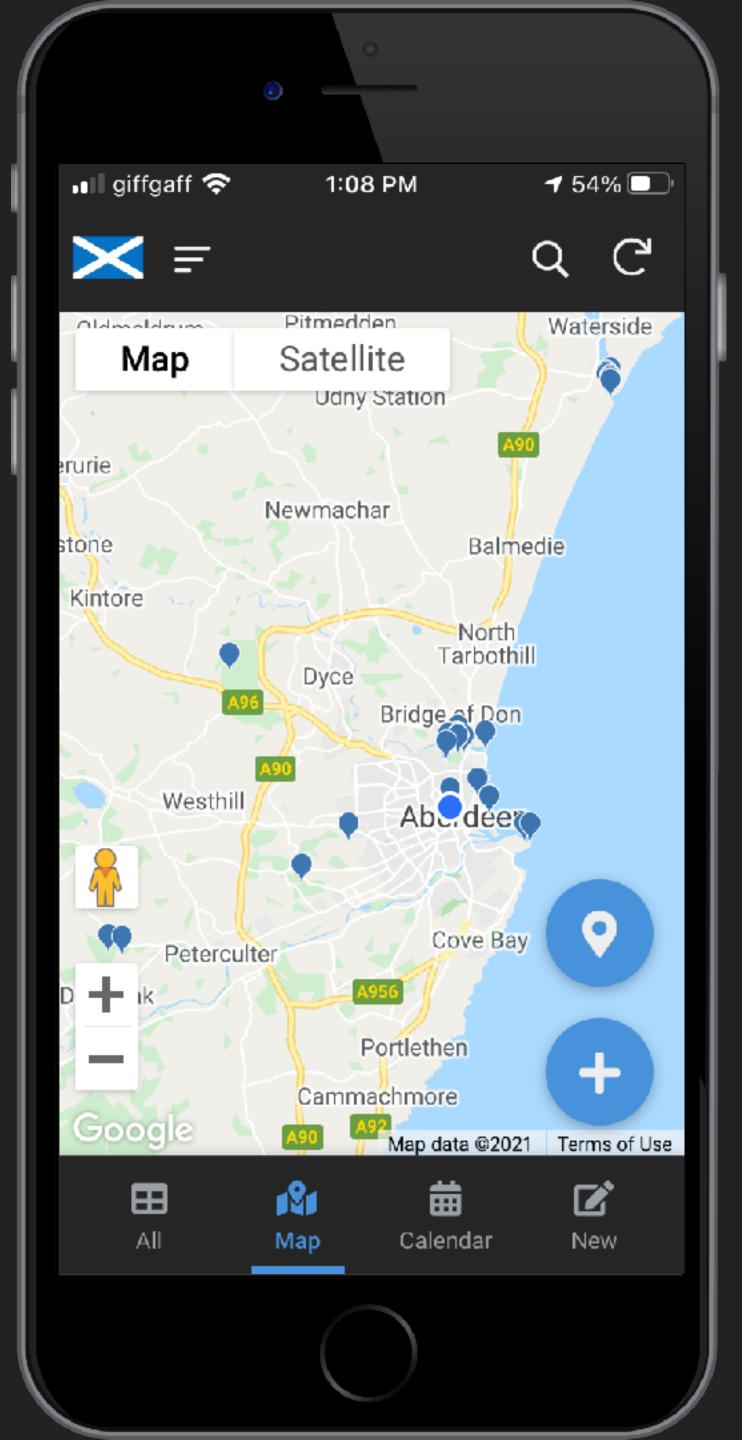
Seaton Park 1/2 1 April 200 - N beach 2 (woman + 5 dogs play in field) 000 startled oysteratcher L>R 1:00 runer K->C, then knok 2:30 oysteraters fry circle field constanclack 3:15 4:30 runner R>L 5:00 knock 16:25, 7:35, 10:25 (strong bird song ingardon) 5:20 Solo+day R-16, Solo L-3R ~6.10 distant oyster carrier 7:05 runner R'>L 18:00 hid squark 1: 8:35 gulls 9:30 clear playground swing 9:45 Inc. dag banks 10:30 due L-7K 10.45 coows avant 1/3:40 11:40 distant copter.

record singer L unseen 22:28 singer! flys away

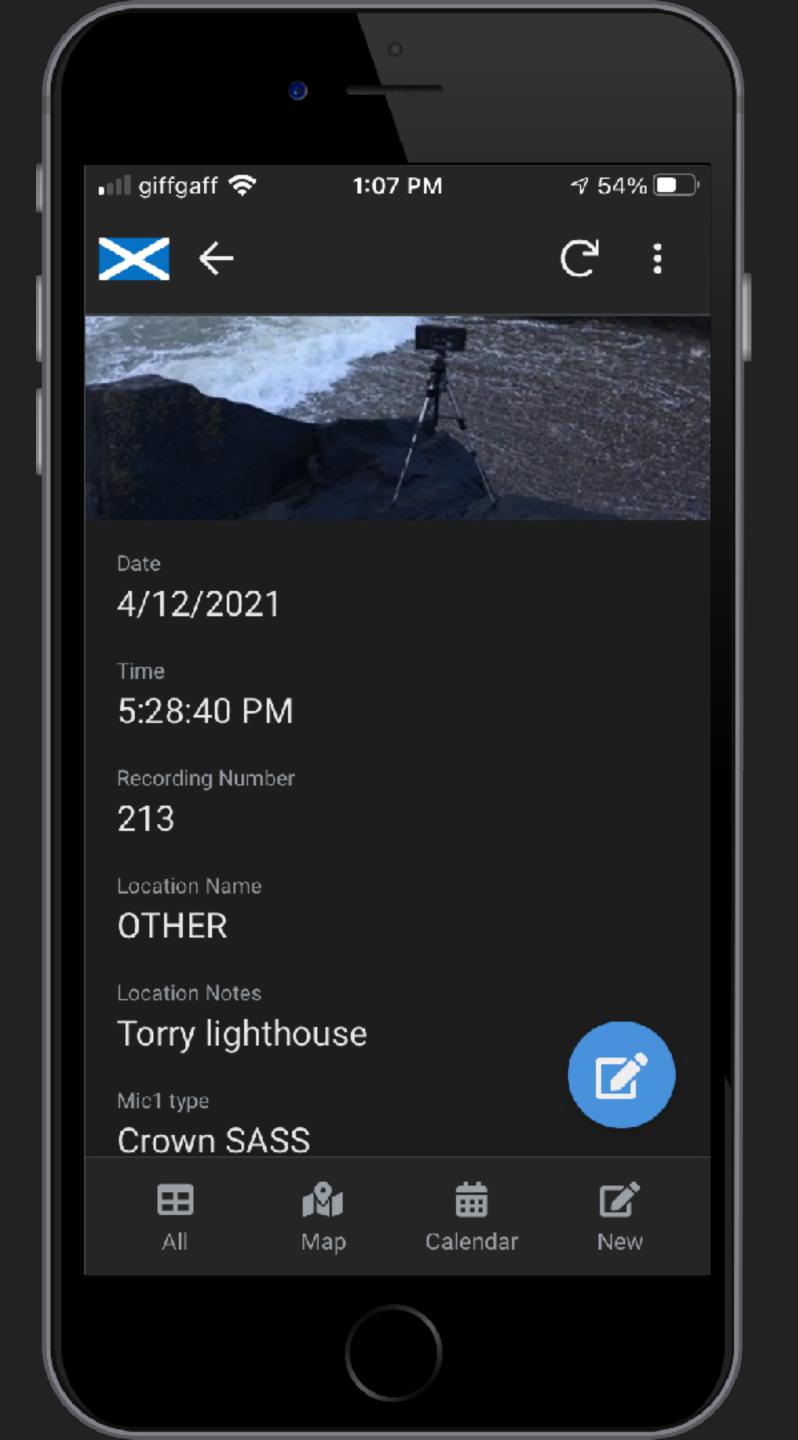
12:00 duo R-72 13:55 runner R-76

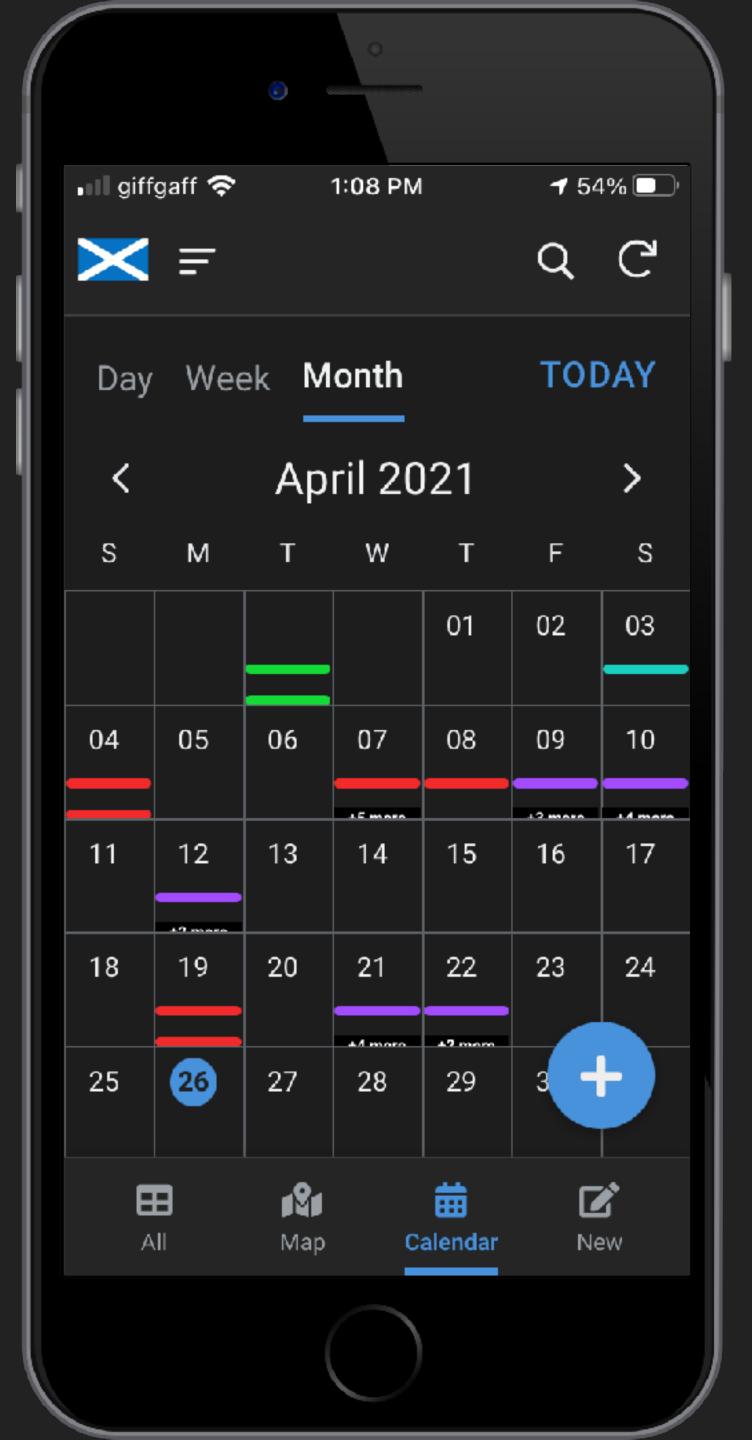
Scapon Park 2/2 7 April 201 - same as 202 but 74 gain pigeon landing above my position 202 - walled garden middle 2:30 bird closer 4:05 gate smack 4:25 children vox 5:11 bird fly 3 to 11 oclock 6:00 wood bird, 7:50 6:33 bee near mic 7:10 pizeon (00 7:45 distant copter? 7:50 agstercather fly 10->1 octak 9:05 truck jugle? 9:46 robin fly by , Then add. bird 10:40 mic Knok 210:30 strong bird singer stants 11:30 due walk in convo until 12:40 (children in west section throughout) 15:00 due talking to dag 15:40 robin take off, ground 3 octock 17:10 strong singer 4 octock above mic





APPSHEET.COM





APPSHEET.COM

SEATON PARK





ABERDEEN AIRPORT

ABERDEEN HELICOPTER TRACK STRUCTURE Note 3 GVS/3.6 St FERGUS GAS TERMINAL WELDRUM TV MAST P600 E 4500'+ 1021 E/E INVERURIE LANE PETERHEAD LANE ABERDEEN RADAR SECTOR SFC-FL85 ABERDEEN RADAR 134.100 ABERDEEN QNH Note 2 ABERDEEN HELICOPTER TRACK STRUCTURE 59°30'N **Magnetic Variation for** centre of inset for 2020 is approx. 2°W GORSE 🔼 MILITARY L MILITARY LOW FLYING OCCU ABERDEEN HEIGHT UP TO 2000FT ABOVE **CONCENTRATION IS BETWE** SHOULD AVOID FLYING IN THA DETAILED INFORMATION CA OF INTENSE AIR ACTIVITY (AI





Fixed Wing X. Take-offs + Landings	2020	2021	% change
January	3,642	846	-76.8
February	3,388	744	-78.0
March	2,481	1,067	-57.0
April	600	1,001	66.8
May	589	1,347	128.7
June	872	1,634	87.4
	1,929	1,107	82

Rotary Wing Take-offs + Landings	2020	2021	% change
January	2,444	2,124	-13.1
February	2,193	1,946	-11.3
March	2,697	2,351	-12.8
April	2,479	2,350	-5.2
May	2,176	2,402	10.4
June	2,212	2,457	11.1

YTHAN ESTUARY











CONCLUSION

THANKS



Fixed Wing XX Passengers	2020	2021	% change
January	167,097	22,669	-86.4
February	164,935	19,872	-88.0
March	85,027	26,543	-68.8
April	11,063	29,896	170.2
May	12,109	43,767	261.4
June	18,067	60,136	232.8

Rotary Wing 🚅 Passengers	2020	2021	% change
January	31,151	23,147	-25.7
February	28,067	21,666	-22.8
March	29,899	27,288	-8.7
April	21,901	27,492	25.5
May	21,221	28,041	32.1
June	24,458	28,466	16.4